



Forever Entertainment SA

PRESENTATION FOR INVESTORS

Gdynia, 13th of January 2023

HIGHLIGHTS

LEADING POSITION ON NINTENDO SWITCH

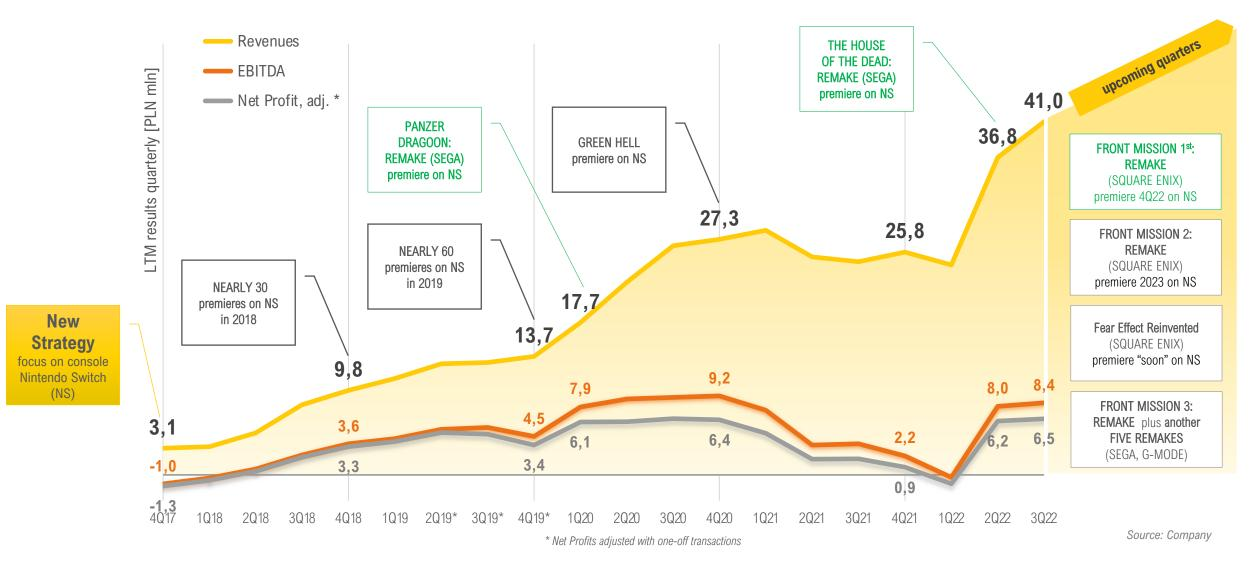
PLN 41MLN OF REVENUES +68% CAGR_{5 years}

MORE THAN **200 PEOPLE EMPLOYED** IN FE GROUP

FRONT MISSION REMAKE TRILOGY FROM SQUARE ENIX

FE BRAND REPOSITIONING

FOREVER ENTERTAINMENT 2017-3Q.2022



NINTENDO SWITCH

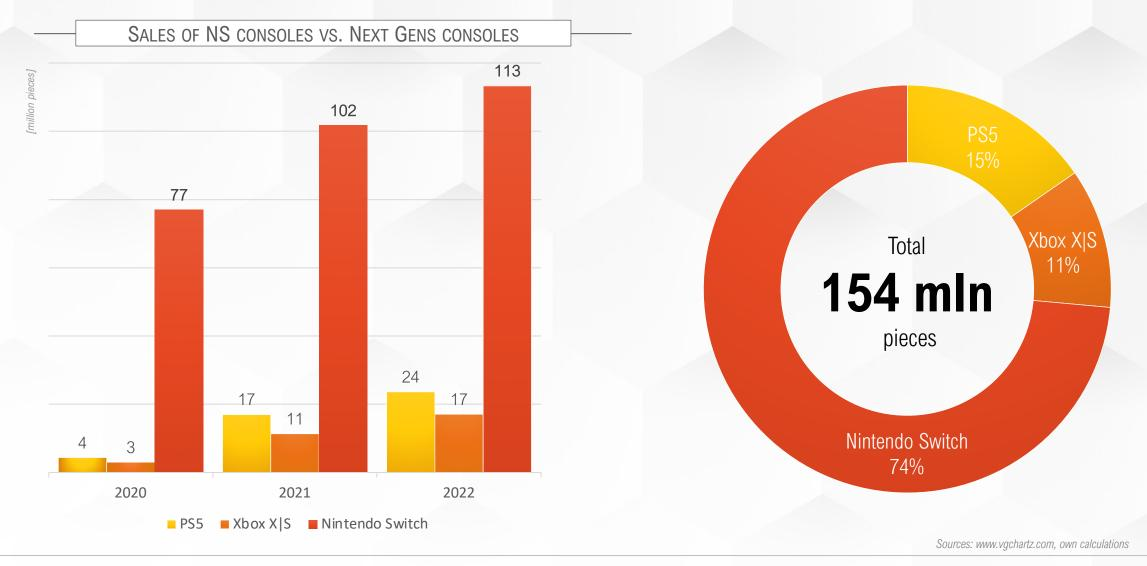
SOON # 3



4

NINTENDO SWITCH

VS. NEXT GENS



NINTENDO SWITCH

VS. PC

PLATFORM	NINTENDO SWITCH *	STEAM (VALVE)	EPIC GAMES
Number of consoles / registered accounts	111,1 mln	667,7 mln ⁽²⁰²⁰⁾	>180 mln
Number of monthly active users	26 mln ⁽²⁰²⁰⁾ **	120 mln ⁽²⁰²⁰⁾ 132 mln ⁽²⁰²¹⁾	56 mln ⁽²⁰²⁰⁾ 58 mln ⁽²⁰²²⁾
Number of daily active users	n/a	63 mln ⁽²⁰²⁰⁾ 69 mln ⁽²⁰²¹⁾	31 mln ⁽²⁰²⁰⁾
Number of games on offer	2.930 titles	> 30.000 titles	471 titles
Revenue from the sale of games	7.300 mIn USD	7.500 - 8.000 mln USD ***	700 mIn USD

* own calculations taking into account the financial year of Nintendo Co., Ltd per period from 2020.Q2 to 2021.Q1, Sales revenue (software, hardware and other) amounted to USD 15,990 mln

** applies to Nintendo Switch Online

*** own calculation; USD 4,300 mln for 2017

Sources: www.nintendo.co.jp,

https://store.steampowered.com/

https://segmentnext.com/epic-games-store-vs-steam/

https://stealthoptional.com/how-to/steam-epic-games-users-revenue-market-update-2021/ own calculations

AT NINTENDO'S SHOWS

EVENT	DATE	TITLE	PRESENTATION	
Nintendo Direct	26.03.2020	Panzer Dragoon: Remake	"shadow drop" premiere	
Indie World	14.04.2021	THE HOUSE OF THE DEAD: Remake	trailer	
Indie World	15.12.2021	Baby Storm	trailer	
Nintendo Direct	09.02.2022	FRONT MISSION 1st: Remake	trailer	
		FRONT MISSION 2: Remake	production announcement	
		FRONT MISSION 1st: Remake	<i>gameplay</i> and premiere announcement -> 11.2022	
Nintendo Direct	13.09.2022	FRONT MISSION 2: Remake	premiere announcement -> 2023	
		FRONT MISSION 3: Remake	production announcement	

FE THE LEADER FROM POLAND AT THE MOST IMPORTANT SHOWS OF NINTENDO

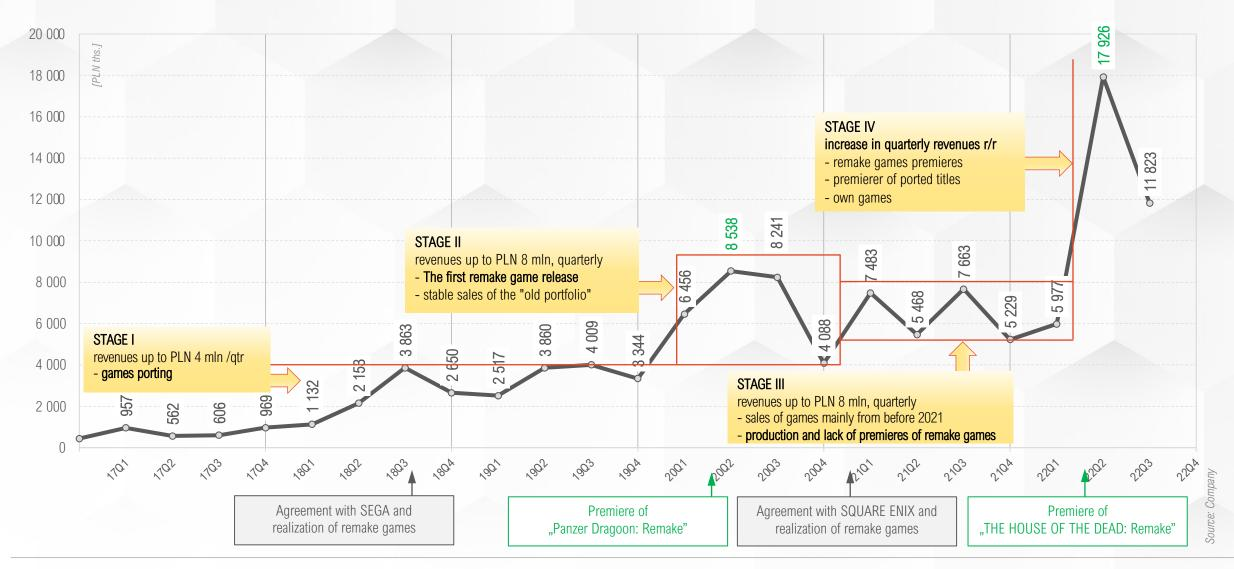
Source: Company



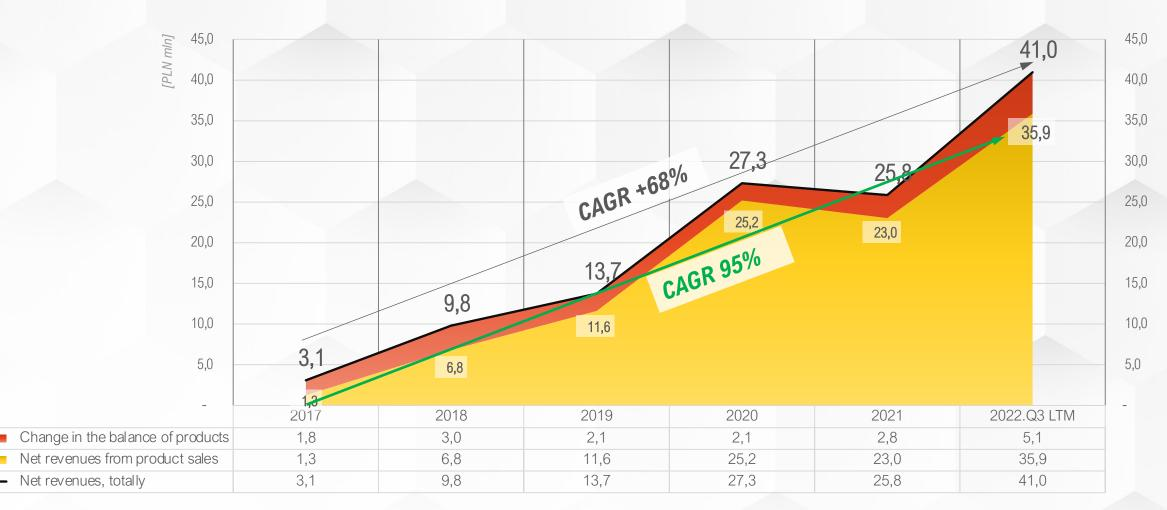
THE GAMES PORTFOLIO



REVENUE 2017-2022.Q3



ANNUAL REVENUE 2017-2022*



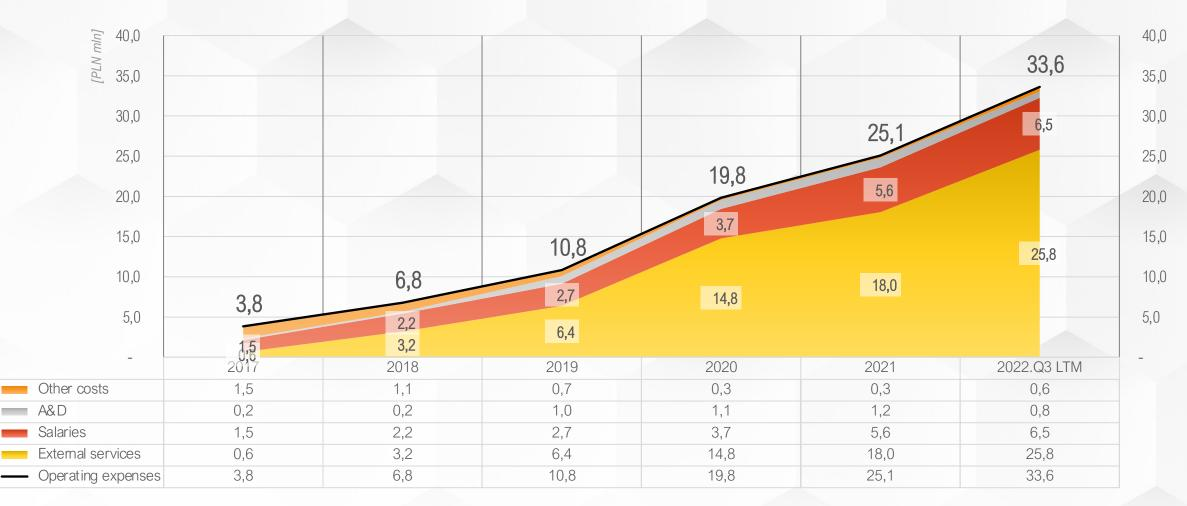
* for 2022, FESA revenues for 4 consecutive quarters (LTM) at the end of 2022Q3

Source: Company



FESA

ANNUAL COSTS 2017-2022*



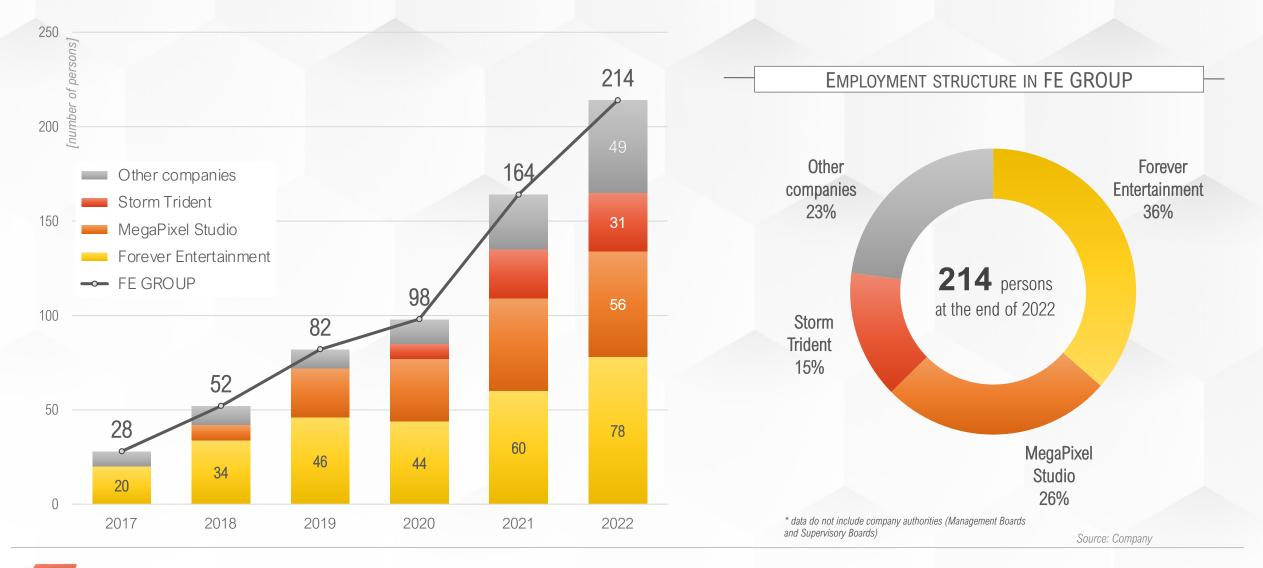
* for 2022, FESA revenues for 4 consecutive quarters (LTM) at the end of 2022Q3

Source: Company



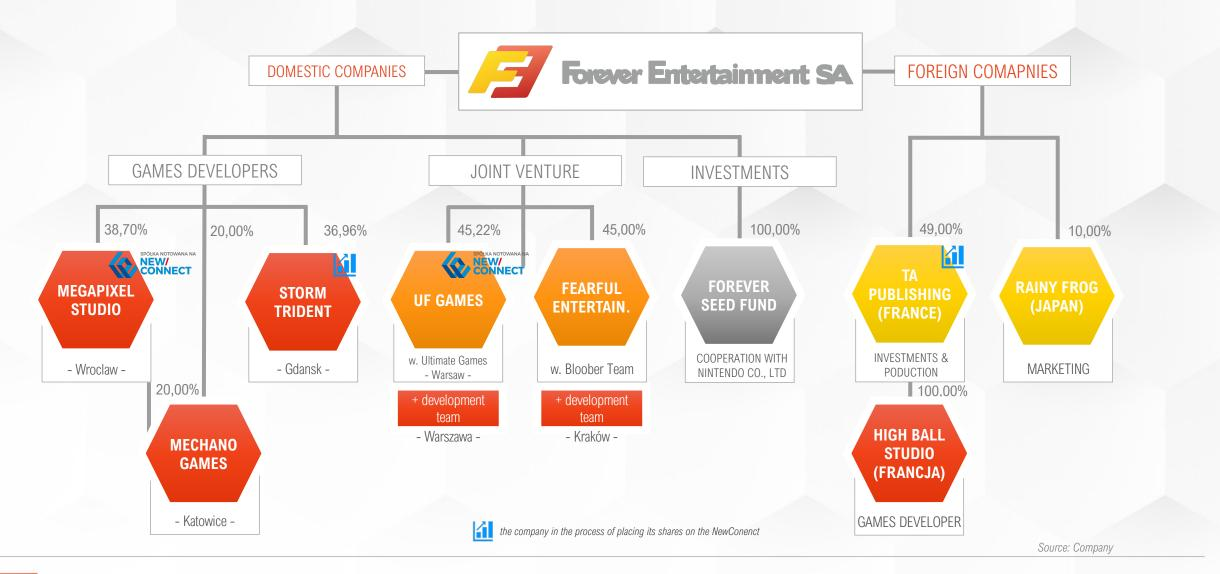
FESA

EMPLOYMENT*

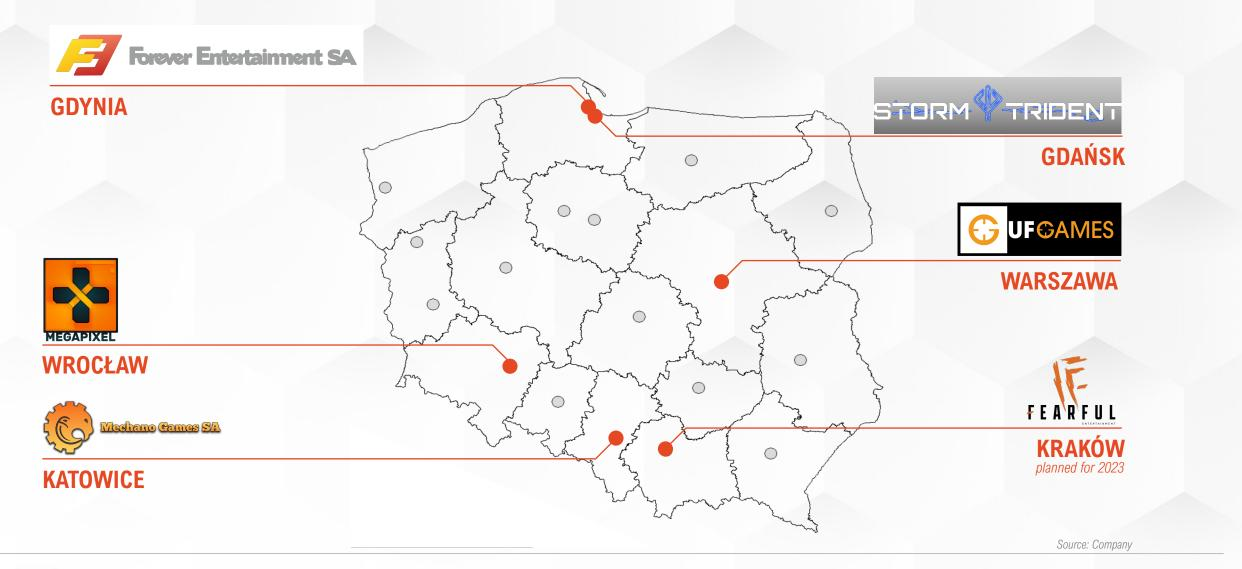


Forever Entertainment SA

GROUP SCHEMA



GAMEDEV TEAMS IN POLAND



FRONT MISSION TRILOGY



RELEASE PLAN OF REMAKE GAMES

TITLE	PREMIERE	FOREVER ENTERTAINMENT*	MEGAPIXEL STUDIO	STORM TRIDENT	TA PUBLISHING
Panzer Dragoon: Remake	2020.03		developer		
THE HOUSE OF THE DEAD: Remake	2022.04		developer		
FRONT MISSION 1st: Remake	2022.11	developer			
FRONT MISSION 2: Remake	2023			developer	
Fear Effect Reinvented	soon		developer		
Panzer Dragoon II ZWEI: Remake	TBA		developer		
THE HOUSE OF THE DEAD 2: Remake	TBA		developer		
Shadowgate 2	TBA				developer
Magical Drop VI	TBA			developer	
Night Slashers: Remake	ТВА			developer	
FRONT MISSION 3: Remake	TBA		developer		

Source: Company

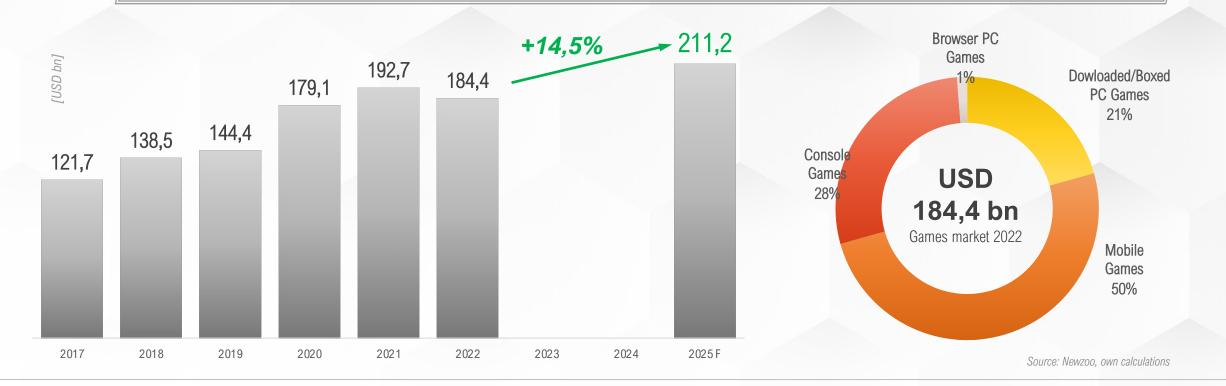
* Forever Entertainment S.A. is the publisher of all titles

NEWZOO

NINTENDO IN 2025

"As you can see in the chart below, **we expect to see significant console growth in 2025**, marking year five of the current console generation and **assuming that Nintendo will release a successor to its Switch console**. The success of the Switch OLED model and the ongoing popularity of legacy Switch software underline a consumer desire for more Nintendo IP and hardware"

- Newzoo "Global Games Market Report 2022"



THANK YOU FOR YOUR ATTENTION

ZBIGNIEW DĘBICKI

PRESIDENT - FOREVER ENTERTAINMENT S.A.

PIOTR WOŹNIAK

CFO - FOREVER ENTERTAINMENT S.A.

IR CONTACT: JOANNA PRUŚ – JOANNA.PRUS@FOREVER-ENTERTAINMENT.COM PIOTR WOŹNIAK – PWOZNIAK@ZENIT.COM.PL



DISCLAIMER

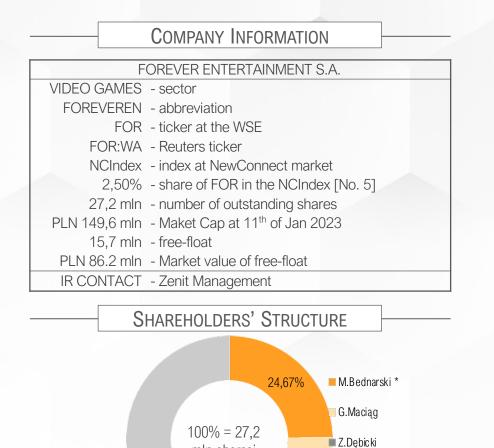
This presentation has been prepared by **Forever Entertainment S.A.** ("FESA" or "Company") for its shareholders, analysts, and other contractors. This presentation has been prepared solely for information and is not an offer to buy or sell or a solicitation of an offer to buy or sell any securities or instruments. This presentation is not an investment recommendation or an offer to provide any services.

All efforts have been made to present the data in this presentation; however, some data are derived from external sources and have not been independently verified. No warranty or representation can be given that information in this presentation is exhaustive or true.

Forever Entertainment S.A. has no liability for any decisions made on the basis of any information or opinion in this presentation. **Forever Entertainment S.A.** informs that in order to obtain information about the **Company** reference should be made to periodic and current reports published in compliance with applicable provisions of Polish legislation.



KEY METRICS



mln sharesi

57,64%

ANNUAL RESULTS IN YEARS 2017 – 2022.Q3 (LTM)



* in an agreement with other shareholders

(President of the Board)

Free-float

9.66%

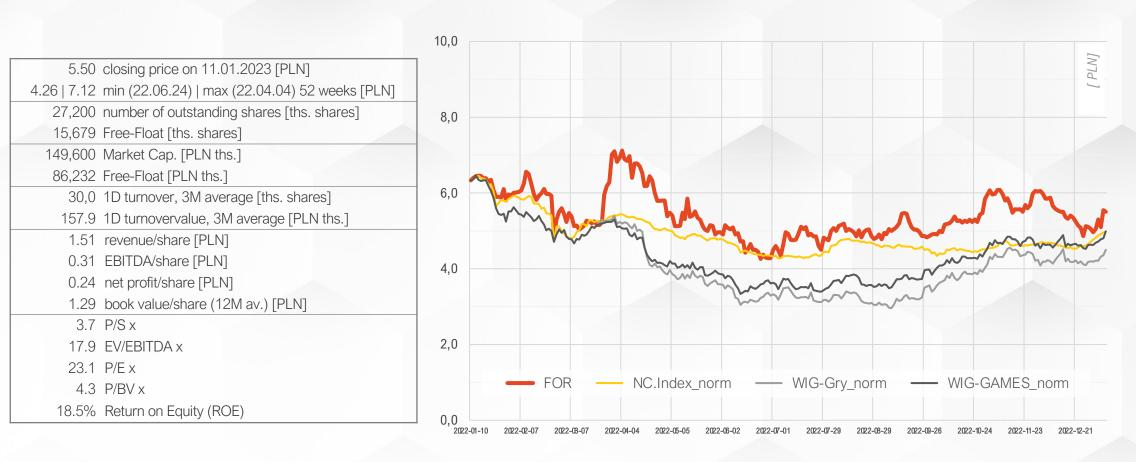
8.03%

Source: Infostrefa.com, Company

MARKET DATA

MARKET METRICS

QUOTES 12.11.2020 - 12.11.2021



Sources: Infostrefa.com, Company

